

Neometrix Defence Engineering Portfolio

Single Source for All Your Needs (OEM & Supplier)



Test Rigs, Test Benches, Test Equipments



General Purpose Pneumatic Rig



130 LPM Pump Test Rig



Servo Hydraulic Actuator Test Rig



MRA-TRA Test Rig



Oxygen Systems

Turn Key Projects



HALON Recovery, Reclamation, Recycling & Refilling Facility



Helium Charging System



High Pressure Air Stations

















ISO Certified

HAL DRDO INDIAN ARMY INDIAN NAVY DGAQA Approved

Neometrix Engineering (P) Limited

A BRIEF Company Profile

Neometrix Engineering Pvt. Ltd. is a <u>complete **DEFENCE** engineering solutions</u> <u>company</u> based in New Delhi/ NOIDA.

We specialize in CUSTOM BUILT High Technology Defence Engineering Solutions.

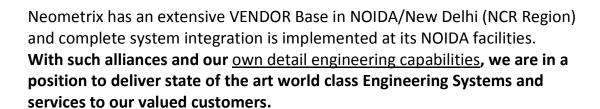
We have expertise in various engineering domains like High Pressure Gas Systems, Hydraulics, Servo Hydraulics, ATF, Mechanical, Oxygen/ Helium (High Purity Gases), Electronics/ Electrical Test Benches, and Complete PC Based Automation Solutions.

We have experts in Mechanical Engineering, Electrical/ Instrumentation Engineering, Software, Civil Engineering, Aeronautical engineering and other engineering fields.

The company has a team of ~50 highly qualified graduate engineers and has an experience of more than 300 successfully delivered engineering systems/projects. We are very closely working with Indian Air Force, Indian Navy, HAL, Indian Army, Defence Establishments (DRDO labs), Nuclear establishments etc.

The founders of the company are graduates from IIT Kanpur and the company remains very closely linked with IITs. We utilize the expertise available there as and when required. Neometrix is working with IIT professors

on several consultancy projects. We take extensive consultancy support from IIT.



Neometrix owns office facility of 10,000 sq. feet state of the art office infrastructure and 4500 Sq. feet factory shed.





MINISTRY OF DEFENCE, GOVERNMENT OF INDIA

RENEWAL OF REGISTRATION CERTIFICATE

This is to certify that M/s NEOMETRIX ENGINEERING (P) LTD., E-148, SECTOR-63, NOIDA, U.P.-201301(CPP Portal Regd. Mail ID:shailendra@neometrixgroup.com) after verification of its capacity/capability is registered vide Registration No. DGAQA/REGN/018/2022 and is found capable of "DESIGN, DEVELOPMENT & PRODUCTION"/"DEVELOPMENT &PRODUCTION"/PRODUCTION/MAJOR REPAIR & OVERHAUL(MRO)/AUTHORISED DEALER / STOCKIEST OF FOREIGN OEM of the following defence aviation stores. (*Strike out which is not applicable)

SI.

Nomenclature and details

Specifications

No.

of the store (s).

Design, Development & Production of Ground Support Equipments for Service Application like Gas Delivery System (Oxygen, Nitrogen, Air) Trolley, Nitrogen Generation System, Universal Hydraulic Service Trolley, Halon Reclamation Refilling Facility, Hydraulic jack, Air Charging Trolley, Towing Arms, Ladders, Hydraulic Charging Rig, Pneumatic Control Panels, Oil Charging Rig, Inhibition Rig, Fixture Adaptor for TTGEs (Tools, Testers & Ground Equipments) for Aircraft and MRO of its own products.

- No of items for which registered: NA
- 3. Category of the vendor: "DESIGN, DEVELOPMENT & PRODUCTION & MRO"
- 4. Registration No.: DGAQA/REGN/018/2022
- 5. This certificate is valid up to: 31 JAN 2025 (Three years)
- 6. This certificate is issued subject to conditions indicated overleaf.
- 7. This certificate does not guarantee to get RMSO/PO.

Note: This Registration Certificate supersedes the previous Registration Certificate No. DGAQA/REGN/018/2021 dated 24 Aug 2021.

Place: New Delhi Date: 2 Nan 2022

File No. 1405/REGN/DGAQA/Tech-Coord/94

(JITENDRA KUMAR)

Addl. Director General, AQA DGAQA, Ministry of Defence

(www.dgaeroga.gov.in/e-mail < hq.dgaqa@nic.in>)





Labour Department, Uttar Pradesh

LICENCE UNDER
SECTION 6 OF
THE FACTORIES ACT, 1948
FORM No. 3
[RULE 7, (1)]

(Registration and Licence to Work a Factory)

Registration No:- UPFA10005097

Old Registration No:-

Date Of Issue **25/01/2022**

Licence is herby granted to **SHAILENDRA PRATAP SINGH** valid only for the premises described below for use as factory employing not more than **50** persons on any one day during the year and using motive power not exceeding **100** H.P. subject to the provisions of the Factory Act, 1948, and the rules made thereunder.

This licence shall remain in force till. 11/04/2032.unless further renewed.

Description of the Licenced Premises

The licenced Premises shown on plan no. SPR00010528 dated. 12/04/2021 are situated in NEOMETRIX ENGINEERING PRIVATE LIMITED, E148 Sector 63 NOIDA UP, GAUTAM BUDH NAGAR, 201301, District: Gautam Buddh Nagar and consist of the buildings shown on approved site plan.

Validity

Valid From	Valid Till Fee	
12/04/2022	11/04/2032	12000.00

Issued on the behalf of the Directorof Factories, Uttar Pradesh

Note:

- 1. This is a computer generated licence, hence, no signature is required.
- 2. This licence may be verified from the website of the Labour Department, Govt. of UP -www.uplabour.gov.in
- 3. This licence is issued solely on the basis of the information submitted by the applicant. The Labour Department does not undertake responsibility for the correctness of the information contained herein.
- 4. This license shall remain in force subject to validity of NOC from Fire Deptt. and U.P. Pollution Control Board during the entire period of this license.
- 5. For Major Accident Hazardous Factories, renewed license shall remain valid till as per validity of Safety Audit Report.

Universal Hydraulic Servicing Trolley (HST-300U)





The Universal Hydraulic Servicing Trolley (HST-300U) is specially developed for simultaneous ground servicing of two independent aircraft systems. It is used to supply hydraulic oil to aircraft hydraulic systems, comprising a pressurized or non-pressurized reservoir, with filtered and de- aerated fluid at the flow and pressure characteristics required for testing. The trolley (HST-300U) is suitable for complete range of fighter air crafts, military transport air crafts, and helicopters used in Indian Air Force

Major Specification Parameters

S. No.	Specification	Parameter	
1	Operating	15 to 300 Bar sleeplessly adjustable, Electronically	
	Pressure	controlled 80 cc + 80 cc Axial Piston Pump installed	
2	Flow Rate	Up to 100LPM in each system sleeplessly adjustable	
3	No. of Supply	Two sets of pressure & return lines	
	& return Lines	(two independent Systems each of 300 Bar/ 100 LPM)	
4	Drive Power &	Diesel Engine Driven (236 HP). Electric Drive option	
	Option	available.	
5	Working Media	Mineral oil OM-15, DTD-585, MIL-H-5606	
6	Oil Filtration	Absolute 10+5+2 Microns Filters, Better than Class 6 of	
		NAS 1638	

General Purpose (Universal) Hydraulic Test Benches



The Neometrix Engineering Series NE-A0107 Universal Hydraulic Test Stands are designed for testing all kind of hydraulic components in various aircrafts & helicopters of Western/Russian origin like SU-30, Jaguar, Mirage etc.

This is a WORK HORSE required in every ground support & testing establishment. Virtually any hydraulic component can be tested on this Test Stand by making right hydraulic & electrical connections. It is also very popular with aviation R&D and Product development establishments.

NE-A0107 is heavily used for testing & validating the actuators, valves, accumulators, pumps, motor and the hydraulic power packs. **Integral drive and integral dynamometer are** provided for testing pumps and motors. The NE-A0107 Series Test Stands are available configured for use with MIL-H-5606, MIL-H-83282, MIL-H-87257 and MIL-H-46170 Hydraulic fluids. **Customized OPTIONS are also available.**

Key Features:

- Cost-effective (International quality, INDIAN PRICE), accurate, automated, software driven, highly capable test system.
- Fully Computerized Test Stand. Manual & Semi-Automatic also available.
- Operating Pressure: up to 3,000 PSI. Flow: up to 20 GPM. Static Pressure: up to 10,000 PSI.
- Pumps drive: 5000 RPM, 20 HP. Dynamometer: 5000 RPM, 15 HP. Electrical DC supplies for power packs: 0-32 VDC, 1000 AMP.
- Temperature control of hydraulic test circuits. Chilled Water & Air cooled options available.

Hydraulic Pump / Hydraulic Motor Test Bench









The photographs shown are of a fully automated test rig for a variable delivery positive displacement axial piston pump with built in pressure compensator for an AIRCRAFT (LCA). The Test Pump parameters are as follows:

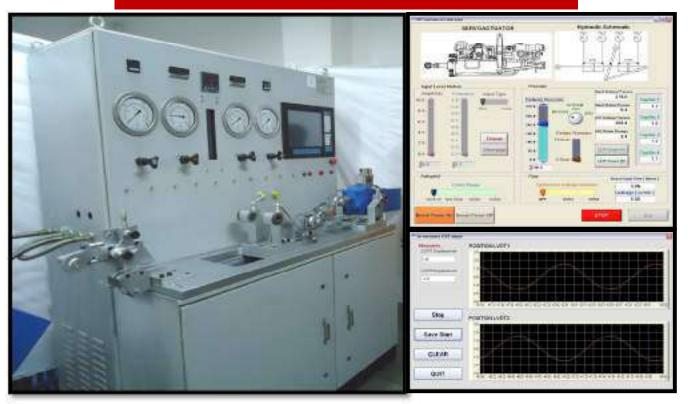
Test Pump Rated Pressure: 270 bars, Rated Flow : 130 LPM at 270 Bar

• Rated Speed: 6000 RPM

Following Tests on the Test Pump are performed on the Test Rig:

- i. Proof Pressure Tests (STATIC)
- ii. Brake In Run Test (Control RPM, Flow, Pressure, Temperature)
- iii. Load Cycles
- iv. Calibration & Compensator Setting
- v. Pressure Control & Stability Tests
- vi. Pump is tested for Open/Close cycling at Pump Outlet & Pump Case Drain

Hydraulic Servo Actuator Test Stand



These Test Stands are designed for testing all kind of state of the art servo hydraulic actuators in various aircrafts like SU-30, Jaguar, and Mirage etc. of Western / Russian origin. Some of the components tested on these STANDS are Rudder Actuators, Tail Plane Actuators, and Booster Actuators in aircrafts and Main Rotor & Tail Rotor actuators in Helicopters.

These Test Stands are used for Performance testing as well as Endurance Testing of these Actuators.

This is a TEST STAND required in every ground support & testing establishment. The Test STAND comes with Servo Hydraulic Pilot Actuators, Servo Hydraulic Loading Actuators. High frequency FRA: Frequency Response Analysis related tests are done on these Test Stands.

Key Features:

- Fully Computerized. Manual & Semi-Automatic also available.
- PXI BASED Data Acquisition & Control System.
- Independent hydraulic Power Packs for UUT, Loading Actuator & Pilot Actuator.
- Pilot Actuator can vary the load from 50N to 800N
- Operating Pressure: up to 3,000 PSI. Flow: up to 20 LPM.
 Static Pressure: up to 10,000 PSI.
- Temperature control of hydraulic test circuits. (Chilled Water required)





Main Rotor Actuator (MRA) & Tail Rotor Actuator (TRA) Test Bench











The Neometrix Engineering series No. 0800 Test rig is meant for testing, adjustment and checking of various performance parameters of MRA-Main Rotor Actuators (Pitch, Role & Collective) AND TRA-Tail Rotor Actuator of LCH. This rig performs following functions and tests on the actuators.

1. Mechanical Test

- Proof pressure Tests
- ➤ Ram Stroke/ Load Test
- Pilot Input Load
- Stall Load &Synchronization
- Drift Speed Test

2. Mechanical Test

- > LVDT Center Setting
- Auto StabilizerOperation
- By-Pass Anti Jamming

- 3. External Leakage Test
- 4. Internal Leakage Test
- 5. No- load Speed Test
- 6. Load vs. Speed characteristics Test / Loop gain
- 7. Frequency Response
- 8. Transient Response Test
- 9. Dynamic Stiffness and chatter Test
- 10. Cycling Test for Main and CSAS Actuator By-pass Valve

Neometrix has delivered more than 100 Hydraulics & Servo hydraulics Test Benches. We are very eager to serve all your needs. We also take up AMC/ Support/ Service of IMPORTED equipments from Russia, UK, Israel, France etc.

Hydraulics/ Servo Hydraulics Systems

(ARMY/NAVY/Indian Airforce/HAL/DRDO/Nuclear)



Hydraulic Power Pack of Component Test Rig for Flow/Cycling/ Pressure Test/ Flushing Application



Control (USER) Panel of Component Test Rig for Flow/Cycling/ Pressure Test/ Flushing Application

(The SS Drip Tray is provided to keep the Test Component/ Electrical Power Points are provided for actuating Test Component Solenoids. Both Digital Measurements as well as Manual measurements are provided. Three ROTAMETERS can be seen on the PANEL. The Hydraulic Power Pack is kept behind the USER PANEL; it may be kept behind a wall to reduce the Noise Level)

Hydraulic Power Packs



Hydraulic Power Packs designed for AVIATION applications. All pipelines/fittings are SS 304

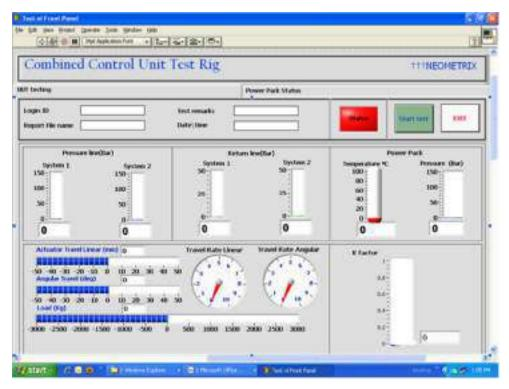


Ground TEST Equipments

Servo Hydraulic Cylinders/ Application Software



Servo Hydraulic Actuators are supplied complete with LVDT (inside the Hydraulic Cylinder), Servo Valve (on top of the Hydraulic Cylinder) & Load Cell & Customer specific END Adopters. **Customized Application Software** is also applicable for PID/PI/PD Loop applications.





Bootstrap Hydraulic Actuators (for ONBOARD applications)



Test Pac (Portable/ Static High Pressure Hydro Station)





Purpose: Designed for Hydro Testing of various components & hoses etc.

Medium: Hydraulic Oil or WATER

S. No.	Specification	Parameter
1	Operating Pressure	up to 700 Bar
2	Drive Power	Plant Air (Drive Pressure 5 Bar)
3	Working Media	Water or any Mineral oil OM-15, MIL-H-5606
4	Weight	Less than 10 Kg

27 Volts DC Hydraulic Power Pack

Purpose: Designed for driving Actuators during Repairs.

S. No.	S. No. Specification Parameter	
1	Operating Pressure	up to 200 Bar
2	Flow Rate	Up to 5 LPM
3	Drive Power	DC Power 27 Volts
4	Working Media	Mineral oil OM-15, DTD-585, MIL-H-5606



Fuel (ATF) Pump Test Stand

Series NE-A0405



The Neometrix Engineering Series NE-A0405 Fuel (ATF) Pump Test Stands are designed for testing main fuel supply PUMP of various aircrafts like SU-30, Jaguar, Mirage etc. and that of helicopters of Western/ Russian origin.

This is a WORK HORSE required in every ground support & testing establishment. The Test Rig comes with a Fuel (ATF) supply Tank with heating facility to take the temperatures up to 120 Degree C. The Fuel Tank is pressurized using Dry Nitrogen (to simulate varying suction pressure) and electronic pressure regulators. Vacuum pump is provided & connected with Fuel Tank to simulate negative suction pressures.

Detailed safety interlocks are implemented in the system. The Test Rig is specially designed & popular with main fuel supply PUMP of SU-30, namely DTSN-82.

Drive (variable speed) with Gear Box is provided to vary the Test Pump Dive speed. Various electronic flow meters are provided to measure different range of flows and controlled pump outlet pressures. Special flow measurement circuitry is implemented.

Key Features:

- Cost-effective, accurate, automated, software driven, highly capable test system.
- Fully Computerized. Manual & Semi-Automatic also available.
- Pumps Drive: 10000 RPM, 160kW. Speed control & Speed measurement.
- All Aviation Fuel Pumps can be TESTED on this Test Stand.
- Special flow measurement circuitry.

Fuel (ATF) Nozzle Pressure Ratio Test Stand

Series NE-A0440

Very special & critical Test Stand with mix of vacuum, positive Nitrogen Pressure & Fuel Pressure available at various ports. The control & measurement accuracy is in mm of Hg.

The Test Bench consists of Fuel circuit, Nitrogen circuit & vacuum circuit. The control of each is implemented in software. Manual option is also available

OXYGEN CHARGING AND DISTRIBUTION VEHICLE UGSSO2











UGSS-O₂ is used as Oxygen charger for charging the Oxygen bottles of the SU-30MKI aircraft. It consists of **TWO MAJOR UNITS** as follows:

- 1. Main Oxygen Charging Vehicle (Tata Truck with special Canopy housing the Oxygen Storage SKID, Oxygen Gas Boosters SKID with two Oxygen gas boosters & Oxygen Distribution Panel).
- 2. Engine Driven Towable Compressor Trolley to drive the Oxygen Boosters on the Main Oxygen Charging Vehicle.

Key Features: Internal Oxygen Boosting (Between Storage Oxygen Cylinders), Oxygen Purity Panel to automatically stop Oxygen Booster in case Oxygen gas is not pure.

S. No.	Specification	Parameter	
1	Max Oxygen Pressure	up to 335 Kg/cm ² (~4500 PSI)	
2	Outlet Pressure Available	1- 1 to 5.5 Kg/cm ² , 2- 150 to 230 Kg/cm ² .	
		3- 230 to 350Kg/cm ² , 4- 350Kg/cm ² .	
3	No. of Oxygen Storage	12 Nos.	
	Cylinders	Water capacity of each cylinder- 40 Liters	

High Pressure Gas Systems

Pressure Pac (Portable/ Static High Pressure Gas Station)















Purpose: Designed for Boosting Gas Pressure for Oxygen, Nitrogen, Hydrogen, Helium or virtually any Gas. It is required to Boost Nitrogen pressure for various charging works at Air Force Stations.

S. No.	Specification	Parameter	
1	Operating Pressure	up to 400 Bar	
2	Drive Power	Plant Air (Drive Pressure 5 Bar)	

Helium Charging Station







Helium Re-Charging & Hydrostatic Testing System is a HIGH PRESSURE facility for Decanting, Hydrostatic Testing and Refilling of the Helium Flight Bottles which are accessories to emergency floatation system of the Helicopter.

Helium Gas at 400 bar is filled in these bottles of capacity 9 &18 liters and get utilized or vented during emergency landing of the helicopter on water .These Bottles are returned back in empty/vented condition and semi filled /filled (in case of not use) to the Base and where there is need of Recovery of Helium Gas (Decanting), Hydro Testing (1.5x W.P) and refilling the tested bottles with Helium Gas at 400 bar.

SYSTEM SPECIFICATIONS

S. No.	Characteristic	Value of Characteristic
1	Air Drive Pressure	7 Bar
2	Air Consumption	40-50 scfm
3	Flight Bottle Specs	WP 289 bar ,WC 18 Liters & WP 239,WC 9 Liters
4	Rejection Pressure after Decanting	15-20 bar
5	Maximum Recovery Pressure	>150 bar ,WC 9,18 Liters
6	Hydro Test Pressure	500 bar ,Plain Water
7	Recharging Pressure in the Tested Flight Bottles	WP 289 bar ,WC 18 Liters & WP 239,WC 9 Liters

Ground TEST Equipments

High Pressure Gas Systems

High Pressure Nitrogen Generator Station





Neometrix High Pressure Nitrogen Generator Plants are for getting High Pressure pure & dry Nitrogen at high pressure up to 350 Bars. Nitrogen Purity – 99.99%, Mode of operation – Diesel Engine Driven, Dryness of Air & Nitrogen – (-) 60 Degree C, Nitrogen Flow Rate: 2 NM³/Hr

HALON Recovery, Reclamation, Recycling & Refilling Facility









Executed for Indian Airforce as a turnkey project, the HRRF facility has been set up to RECLAIM HALONS (1211) from OLD Fire Extinguisher Cylinders, Clean the reclaimed HALON, Test cleaned HALON in LAB and finally REFILL HALON in to cleaned & hydro tested fire CYLINDERS.

Oxygen Component Test Bench



S. No.	Name of the Test Rig	S. No.	Name of the Test Rig
1	Oxygen Regulator Test Bench	6	Test Rig for Air Borne Angle
2	Oxygen Feed Valve Test Bench	7	Oxygen Rig for General Components
3	Oxygen Valve Test Bench	8	Test Rig for Oxygen Flow meters
4	Testing of Oxygen Units	9	Test Rig for Oxygen Masks
5	Testing of Oxygen Instruments	10	Test Rig for Oxygen Safety Valves

- Cleanliness Level: For Oxygen Systems,
- We use components (Cleaning & Packaging as per ASTM G93 Level C.
- We propose to use Pressure Regulators with built in relief Valves for further safety
- Leak Proof: Components (Proposed) are leak tested and final assembly is also leak tested.
- We follow following standards in our design, component selection and final assembly of the system:
 - NFPA 53: Serious Oxygen System Fires
 - ASTM G4/ASTM G 128: Fire Hazards in Oxygen Systems
 - **G88/ MNL36:** Design Guidance for Oxygen Safety Systems

General Purpose Pneumatic Test Rig







This rig is designed for checking the leakage (air tightness), overflow, determination of flow rate of the air, checking the working efficiency and inspection of parameters of various pneumatic units of the aircraft.

The Test Rig comes with state of the art electronic Flow meters, pressure sensors. The complete TEST DATA is stored in the computer for further analysis.

The software is customized for various TEST COMPONENTS. The Test sequences of the Test components are pre-programmed in the software.

S. No.	Name of characteristic	Value of characteristic
1.	Working Fluid	Air with dew point (-55 C)
2.	Purity of working fluid	Better than 2 microns
3.	Pressure of the working fluid	
	For high pressure line	200 Kgf/cm ²
	For low pressure line	8 Kgf/cm ²

Ground TEST Equipments

350 kW Hydraulic Power Pack with Inertia Test Bed





The project simulates earthquake through high frequency vibration waveforms using servo hydraulic actuators. The system comprises of 350 kW Hydraulic Power Pack, an Inertia Test Bed Facility , hydraulic manifolds & servo hydraulic actuators.

The facility has 4 Hydraulic manifolds, 8 servo hydraulic actuators each equipped with 3 stage servo valves (high flow), load cells, LVDT for simulating various test cycles.

Ground SUPPORT Equipments

Vacuum Test Bench/ Altitude Test Chamber Test Benches





Test Rig is used for simulating various altitudes for aircraft components testing. Different flow rates (in automatic control mode) is silumated for testing of aircraft pressure relief valves. System has ability to simulate up to 20 Kg/min flow with a vacuum in the chamber up to 28" Hg.

S.No.	Air Flow into Chamber no. 31 (in Kg /min)		Conditions to be maintained by Vacuum Pun in Chamber #31	
	Min Max		Absolute Pressure inside chamber #31 in mBar	% of Absolute Vacuum
1	9	11	700	30
2	3.3	3.7	752	24.8
3	3.3	3.7	450	55
4	0.95	1.05	226	77.4
5	0.48	0.52	85	91.5
6	0.28	0.32	72	92.8

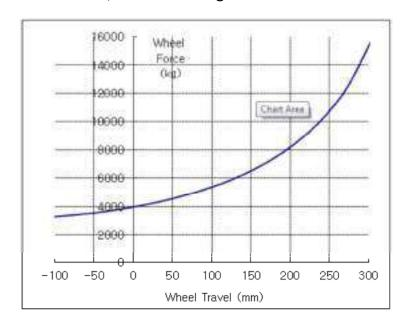
Hydraulic Suspension Unit Test Bench (HSU Test Bench)





Neometrix has supplied Fully computerized Hydraulic Suspension Unit Test bench for K9 Vajra Tanks.

Servo Hydraulic Actuator based Test bench uses different frequency, speed, acceleration, load for testing of HSU Units.



Simulation of Any Load (Max 16 Ton, Any displacement (+/- 300 mm), up to 5 Hz frequency.

Hydraulic circuit is complete with Accumulator Bank and high flow fast response.Servo Valves.

Hydraulic Damper Unit Test Bench



Hydraulic Damper Test Rig is fully computerized and measures the pressure drop from A->B and B-> A for varying flow rates and varying inlet pressures.

Max Flow available is 400 LPM and Max Pressure available is 350 Bar (Working Pressure).

System is fully computerized and Flow Vs Pressure Drop is generated for varying inlet Pressure values.



The Test Bench is used for testing of:

- 1- Pressure Vs Flow Curve
- 2- Pressure Drop Vs Flow Curve (For different Pressure Values)

The TEST COMPONENTS (DAMPERS) are primarily from Suspension Units of High performamnce military vehicles.

Ground TEST Equipments

High Pressure Proof Test Bench (1017 Bar/ 15000 PSI)



The fully computerized system is used for Proof/ Burst Testing of High Pressure components inside an enclosed (transparent) chamber. High Pressure is controlled by computer and feature of component expansion measurement is also available.

Snubber Test Rig (Servo Hydraulic Acyuator Test Bench)



Snubber Test Bench is fuly compuerised complete with Servo Valves and Servo Hydraulic Actuators. In this TEST BENCH varying acceleration values are simulated for testing of Snubbers as per TEST COMPONENT specifications.

Ground TEST Equipments

AIRCRAFT Environment Control System Test Benches (ECS Test Bench)





ECS Test bench is fully compuerised test bench for testing of Environment Control components of aircrafts. These components are "Cold Air Unit", various pressure control and flow control valves, ECS Unit. The Test Bench has inlet of MAX 700 Degree C Air at 32 Bar Pressure.

Fuel Consumption Measurement System



Accurate Fule Consumption measurement requires MASS MEASUREMENT SYSTEM with an accuracy of 0.001 g. The system is fully computerized SCADA based and is sused to measure the rate of fuel consumption with an accuracy of 0.001 g. Temperature control is implemented so that mass measurement accuracy is maintained.




Ground TEST Equipments

On Board Oxygen Generation Plant (OBIGS) TEST BENCH



OBIGS is On-board membrane based air separation unit, which separates air into Nitrogen and Oxygen. Oxygen is removed and replenished the ullage with Nitrogen. This helps to maintain an inert atmosphere, thereby reducing the inflammation chances of the fuel tank.




The above TEST BENCH is for TESTING of OBIGS. It has complete circuit with Oxygen Analysers installed for testing.

High Pressure Membrane/PSA Type Nitrogen/ Oxygen Generation Plants


Neometrix is manufacturer of Nitrogen Generation Plants (both PSA based as well as Membrane based) &, Oxygen Generation Plants. These plants are available complete with high pressure boosting stations (up to 350 Bar for Oxygen and 1000 Bar for Nitrogen), storage stations, Mobile trolleys.



Nitrogen Generation Plant, 99.5% purity, Membrane type, Max Working Pressure 350 bar




Mobile Trolley with 350 Bar storage cylinders, Dryer, High Pressure Gas Booster


















Data Acquisition & Control Systems

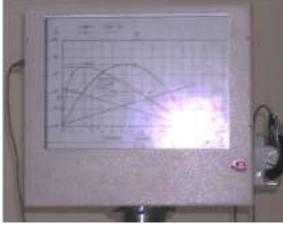
Counter Timer Test Rig for DEFENCE Aviation Industry



Starter Generator Test Bench (6kW, 9 kW) for DEFENCE Aviation Industry







Pressure Impulse for Hoses & Tubes and Dynamic Load Test Stand for Joints

Aircraft flexible components & joints (like Hoses/ Complings/ Fuel lines) require qualification trials/ enduracnce trials and regular performance tests for Pressure Impulse as well as dynamic shear (load) for millions of cycles. These are life cycle tests which are required for life analysis of components.

Neometrix Impulse & Dynamic Shear Test Bench generates any required Pressure Impulse Profile, as well as any required load profile. The equipment has feature of Simultaneous Pressure Impulse with Dynamic shear as well. The system is fully computerized and extensive software has been developed.



The software has features to set pressure rise rates/ fall rates and also the BAND in which the pressure needs to remain during testing. In Load Test, the component has impulse pressure cycles on top of load test. Both Tests (Pressure Impulse & Load Test) can be undertaken together simultaneously.



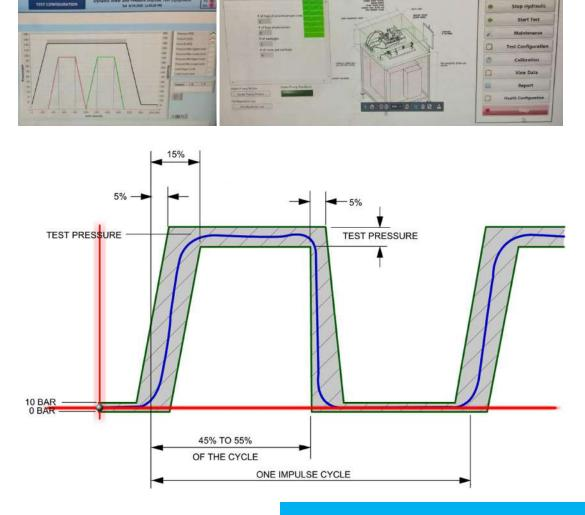
Impulse Test Section of the Test Bench (For Hoses, Flexible Pipes/ Tubes/ Fuel Lines)

Ground TEST Equipments



Dynamic Load Test Section of the Test Bench (For Flexible Joints, Clamps)

Load Test (Dynamic Shear) has provision to apply Loads with controlled profile (rise rate with real time loadcell feedback to controller. The software is graphical user interface based and highly user friendly.



Hydraulics, Coolants & ATF Fuels

Hydraulic Flushing Rigs



Air Cooled Hydraulic Flushing Rigs, <u>5000 PSI at 35 LPM</u>, <u>1000 PSI at 110 LPM</u>, Work Horse with large capacity 10, 5, 3 Micron Filters. SS 304 construction, Tank (600 Liters), SS 304 Pipes and Fittings. The Flushing Rig is with Axial Piston Pump (Constant Power Mode) with 30 kW Drive.



User Friendly User Panel with Digital Indication for Pressure, Flow & Temperature. Safety Interlocks implemented for High Fluid Temperature, Low Level, Filter Clogging Indicators with Interlocks is implemented.



High Pressure Systems



Neometrix manufactures High Pressure Gas Systems (up to 20000 PSI) and High Pressure Liquid Systems (up to 100000 PSI).

Oxygen Boosting Stations



Nitrogen Boosting Stations



CO2 & N2 Filling System for Filling of CO2 cylinders used for EVACUATION SLIDES





CO2 cylinders are required for filling of CO2 in **EVACUATION SLIDES**.

Every commercial aircraft requires fully charged CO2 bottles onbard for emergency filling of floatation slides.

These bottles are filled by MRO industry on regular basis.

The equipment complete with PLC

Automation fills exact mass of CO2 in the bottle.

The CO2 charging rate (Pressure Rise Rate) is automatically controlled. The Nitrogen Pressure on top of the CO2 is filled at a controlled mass flow rate.

The **Surface Temperature** of the Bottle is continuously monitored using noncontact temperature measurement and PLC controls the entire process.

Set for Aircraft Engine Preservation/Inhibition Test Rig



Neometrix has indigenized Inhibition Test Rigs used for Aircraft Engine Preservation. Neometrix is licensed manufacturer of these Inhibition Test Rigs for Indian Air Force.

Universal Hydraulic Charging Rig/ Oxygen Hoses/ Special Adopters



Chemical Weapon Destruction Project



Neometrix engineers designed and developed completely un-manned fully automated, remote controlled facility for destruction of highly dangerous Chemical War Heads, in all 3600Units.



Two multihead drilling machines, with specially preceision designed clamping heads & location guides were employed to remotely drillopen the war heads wherein cameras continuously monitored the exact operation from a remote location. The conveyor belt and entire system is fully automated.

70000 RPM Bearing Test Bench for Helicopter Rotor Bearings

First time in India, 70000 RPM Bearing Endurance Test Rig has been designed & manufactured by Neometrix. The Test Rig is fully computerized, complete with FFT Analysers, Vibration Measurements (using accelerometers & proximity sensors). High speed special couplings are installed.



The Test Rig has facility to apply RADIAL Load as well as Axial Load (in controlled manner with Load Cell feedback) on Test Bearings. At one time, 2 Test Bearings are Tested for Endurance Life.



Motor (150 kW), Gear Box and Drive System complete with RPM measurement, Torque Measurements at 70000 RPM. The Test Bench also have Test Bearing Lurication System (High Temperature Option) available.

Neometrix Engineering –Technology Domain

Hydraulics / Servo Hydraulics









Test Benches & Ground Support Equipments

High Pressure Gas Systems (O₂/N₂/H₂/He)



Test Benches & Ground Support Equipments

Aviation Fuel Systems



Test Benches & Ground Support Equipments

Electronics & Electricals



Test Benches & Ground Support Equipments

Neometrix Engineering Pvt. Ltd., E-148 Sector 63 Noida- 201301

Phone: 0120-4500800, Fax: 0120-4500888 Email: contact@neometrixgroup.com

Website: www.neometrixgroup.com